

Education expenditure: Conceptual framework, data collection, processing and dissemination

Yacouba DJIBO ABDOU, UNESCO Institute for Statistics

Windhoek regional workshop, 19 July 2016

OBJECTIVES

Overall : Contribute to sustainable and harmonized methods for the collection, processing, analysis and dissemination of education expenditure data

Specific

- Explain the international concepts of education financing and / UIS questionnaire B
- Introduce the NEA
- Describe the various data sources on the financing of education
- Recall the basic functionalities of the UIS education finance data template
 Image: Statistics



Sustainable Development Goals and Education 2030

- Growing needs for comprehensive and comparable data on education financing at national and international levels including for the monitoring of SDG4
 - Indicator on financing: Education expenditure per student by <u>level</u> of education and <u>source</u> of funding
- Current situation: difficulties in making adequate monitoring of education financial flows at the national level and to provide full and regular data to UIS



Why an NEA?

Comprehensive

-All education levels, all sources of funding, all education providers

Systematic

- Cohesive financial flows and accounting framework

Comparable

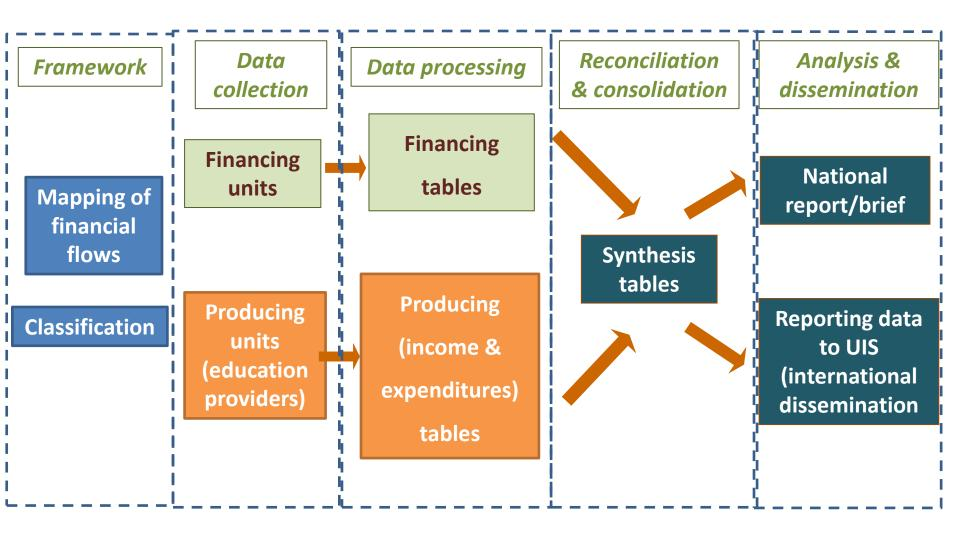
- -Anchored within existing international classifications (ISCED, SNA)
- Classification balances between national and international needs
- Data can easily be transferred to UIS' Questionnaire on Education
 Financing with little additional work/estimations
 - Satellite/sector accounts already exist in other sectors---tested concept, and much can be learned from experience and methodologies of other sectors

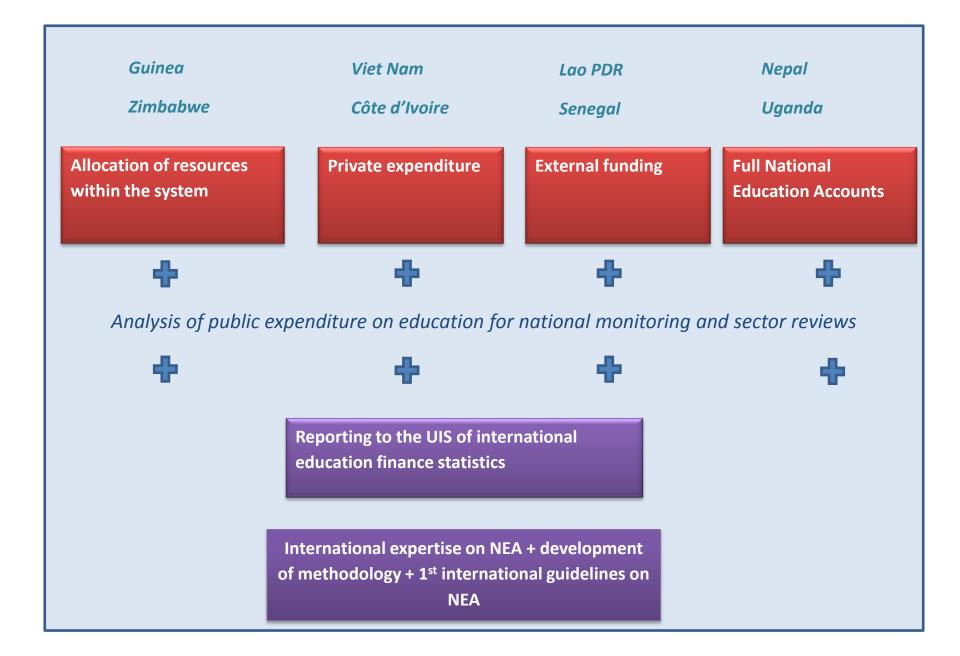
Key questions on Education Finance /NEA

- Who finances education? Source of funds/Financing units
- How much do they spend?
- Where do the funds go?
 Destination/Activities Level of education
- What are the funds being spent on?
 Nature/Economic transaction

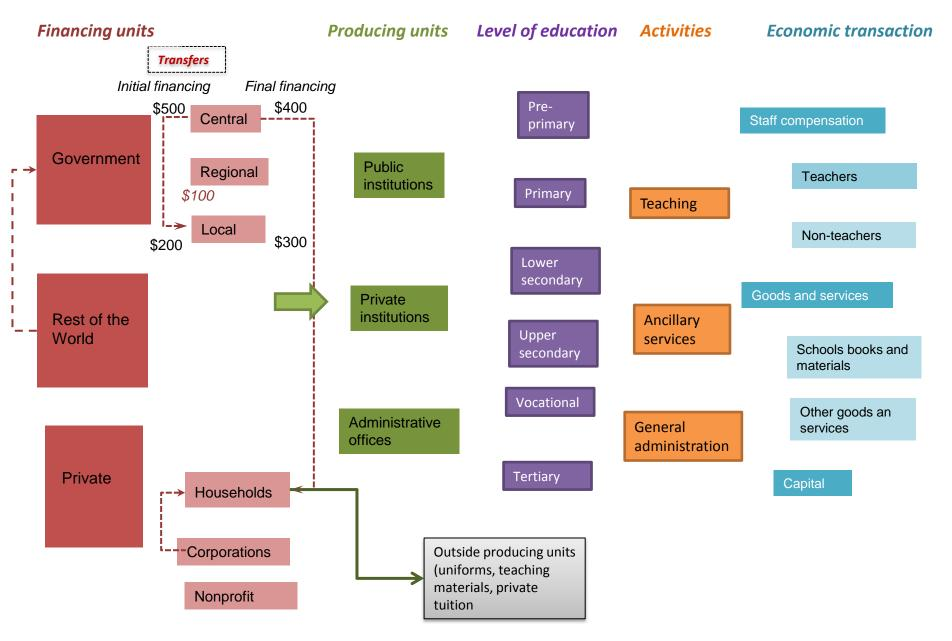


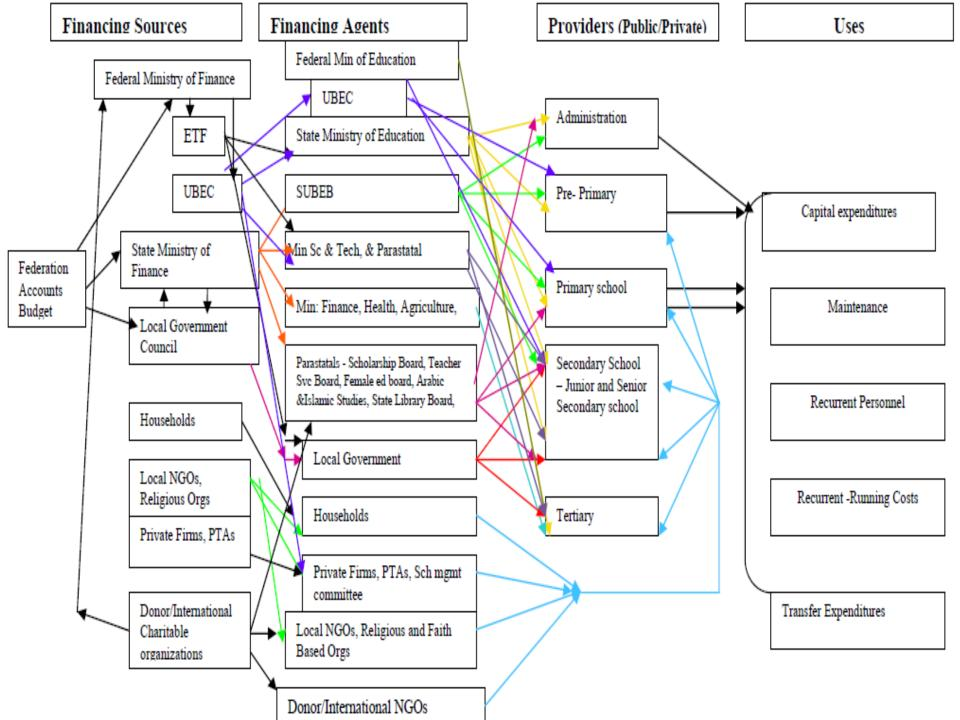
The NEA exercise

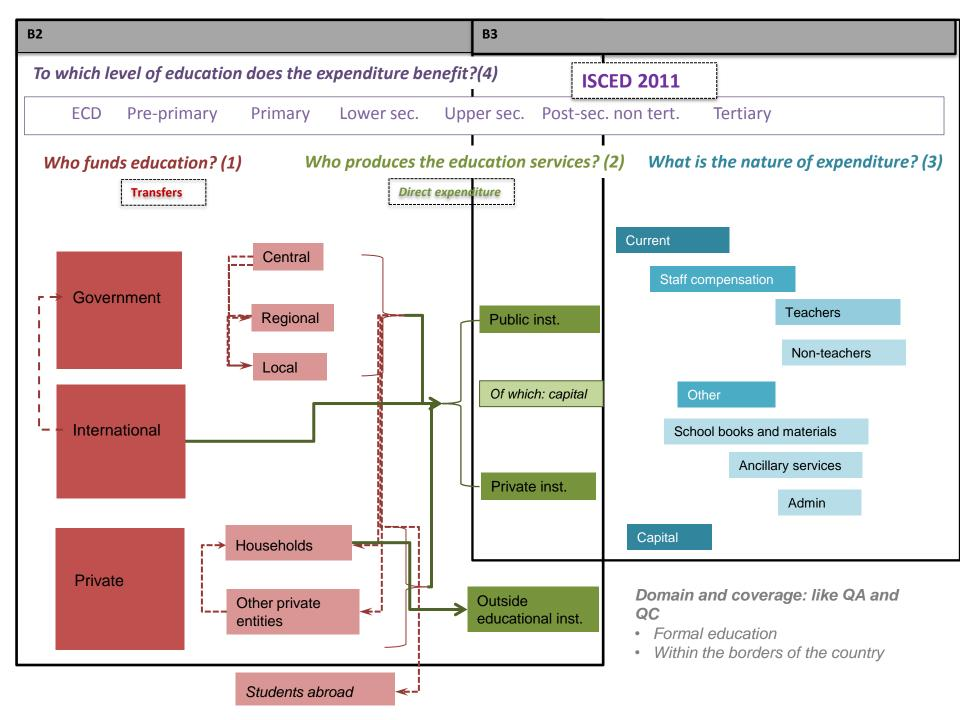




Mapping education financing: flows and dimensions







B2: Sources and destination (by ISCED level)

B2: Educational expenditure by level of education, source and destination Split by ISCED 2011 levels

GOVERNMENT SOURCES	Expenditure by source/financing unit			•	Early childhood educational development		Pre-primary		Primary		Lowe
CENTRAL GOVERNMENT EXPENDITURE				ISCED 01		ISCED 02		ISCED 1			
Direct expenditure for educational institutions											
Direct expenditure for public institutions	K	Direct exp	oendit	ture			500				
Direct expenditure for private institutions			04				100				
Total: Direct expenditure for all educational institutions			C5				600				
of C5: Direct expenditure designated for capital			C5a								
Intergovernmental transfers for education	Transf	ers betwee	n lev	els							
Net transfers to regional governments of government						60					
Net transfers to local governments							0				
Total: Intergovernmental transfers			C9				60				
Transfers and payments for education to t	he privat Tran	sfers to pri	ivate e	entitie	C						
Subsidies to households and students						30					
Transfers and payments to other non-educational private entities		C13				5					
Total: Transfers and payments to the private sector		C14				35					
Total: Central government expenditure fo	r education							٨			
Total: Central government expenditure for education		C20				695					
REGIONAL GOVERNMENT EXPENDITURE Direct expenditure for educational institut	tions										
Direct expenditure for public institutions			R1				Auto	Automatic totals			

B2: Institutions and nature (by ISCED level)

Split by ISCED 2011 levels B3: Education expenditure by level of education, type of institution and nature Expenditure by Early childhood institutions and nature educational Pre-primary Primary development EXPENDITURE IN PUBLIC INSTITUTIONS ISCED 01 ISCED 02 ISCED 1 Current expenditure on staff compensation Teaching staff X1 150 Non-teaching staff X5 45 Total: Current expenditure on staff compensation X6 195 Current expenditure other than for staff compensation School books and teaching material X10 X Included in X12 Ancillary services X11 X Included in X12 Administration and other activities X12 200 Wincludes X10 and X11 Total: Current expenditure other than for staff compensation X13 200 Total: Current expenditure Total: Current expenditure X14 395 Capital expenditure X15 Capital expenditure 75 Total: Expenditure in public institutions X20 Total: Expenditure in public institutions 470 If not possible to dissagregate,. EXPENDITURE IN PRIVATE INSTITUTIONS Please use the 'X' and 'W' codes Current expenditure on staff compensation Teaching staff W1 W5 Non-teaching staff

Main challenges in filling QB

- Expenditure from private and international sources often missing
- Difficulties in identifying the nature or destination of some budget lines
- Difficulties in splitting expenditure by ISCED levels, especially for administration expenditures: precision vs complexity→ Methods for splitting
- Going from national classification to QB→ Education
 Finance Data Template

Key principles for finance data collection

- Sustainability and institutionalisation of processes
- Paint the big picture first to make sure there will not be major gaps in your research
- Focus on priorities--don't spend too much time on sources likely to be negligible
- Choice of methods for estimations: trade-off between preciseness and simplicity



Data Sources: government expenditure

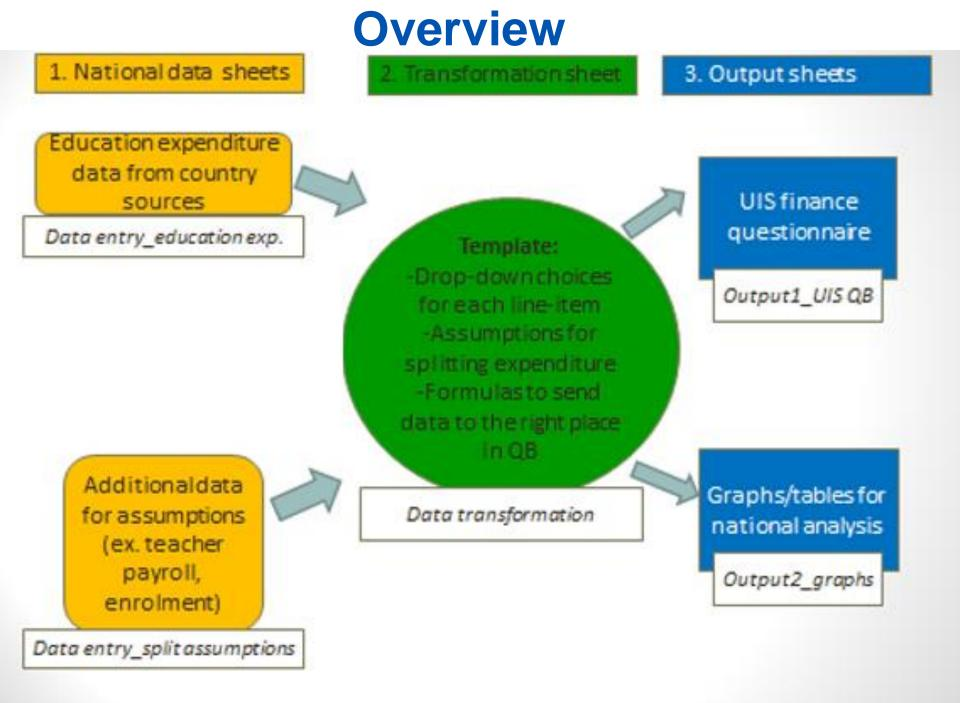
- Government expenditure
 - Government final accounts: Usually available from the Ministry of Finance.
 Must be obtained for all levels of government spending on education (federal, states, local.)
 - Accounts/details of spending from sector Ministries spending on education
 - Pay scale and number of teachers for splitting assumptions
 - Accounts of autonomous public institutions, ex. universities and technical and vocational institutions
- International expenditure
 - For 'on-budget' aid to education: generally recorded in education budgets/accounts
 - For 'off-budget' aid to education: donor coordination unit may have this data
 - For international NGOs: often difficult, but they are often associated by theme (ex. education NGO group)
- Private expenditure
 - Household expenditure surveys



Objectives of the Template

- Organize education finance data in one place : multiple sources of funds, multiple years;
- Document the processing of education finance data, particularly assumptions on how to split expenditure on education;
- Produce reliable education expenditure statistics by level of education and nature of spending using transparent estimations;
- Produce analytical outputs for the purpose of national planning and monitoring of education financing;
- Convert national education finance data into international formats and transmit data on UIS QB





Thank you www.uis.unesco.org



