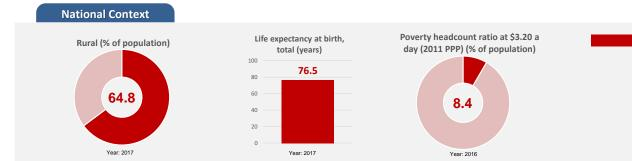


Country

SUSTAINABLE DEVELOPMENT GOAL (SDG) 4 COUNTRY PROFILE



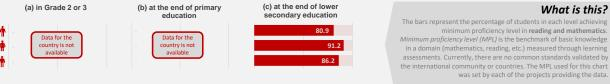


Note: This section includes the main demographic and socioeconomic indicators of the country for the last available year. Sources: (1) rural population and life expectancy: UN Population Division; (2) poverty headcount ratio: World Bank.

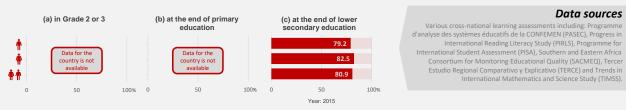
Education System Official entrance age (years) Government expenditure on education as... Country % of GDP 16 14 12 10 % of total government expenditure 11 14.8 Lower Upper Secondary Secondary Year: 2016 Year: 2018 Source: UIS and UOE Surveys of Formal Education

4.1 - Free, equitable and quality primary and secondary education





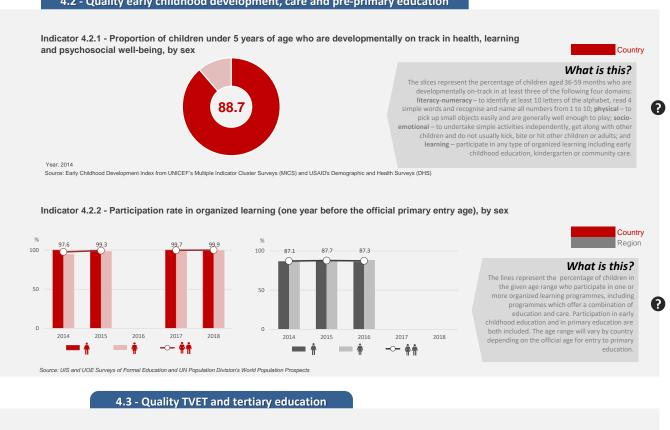


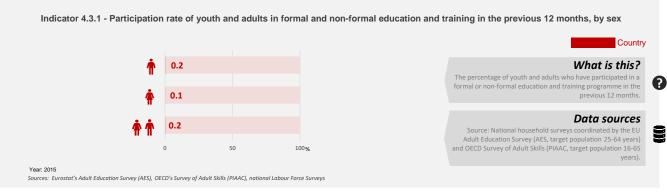


Sources: ERCE, PASEC, PIRLS, PISA, SACMEQ and TIMSS



4.2 - Quality early childhood development, care and pre-primary education

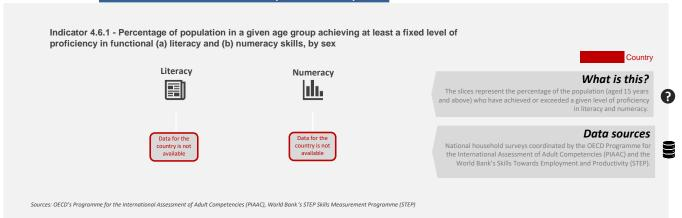


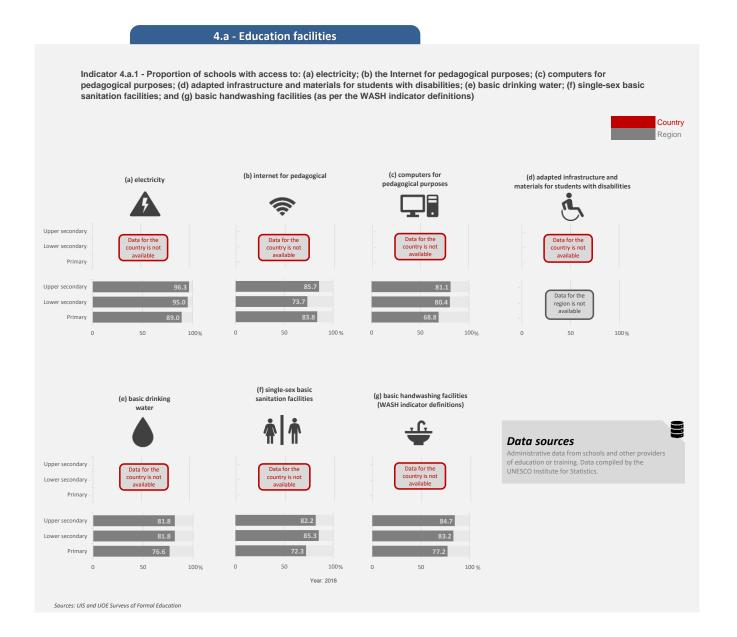


4.4 - Technical and vocational skills Indicator 4.4.1 - Proportion of youth and adults with information and communications technology (ICT) skills, by type of skill Proportion of youth and adults who have... (%) Country Created electronic presentation with Copied or moved a file or Connected and installed new presentation software devices • Data sources Source: National household surveys. Da compiled by Eurostat and Internation The percentage of the population who declared that they can create electronic The percentage of the population who The percentage of the population who declared that they can copy or move a file or a folder on a desktop computer, a laptop (portable) computer or a tablet (or similar handheld computer) declared that they can connect and install new devices (e.g. modem, camera, presentations with presentation softwar (including text, images, sound, video or charts) Sources: Eurostat and International Telecommunication Union (ITU)



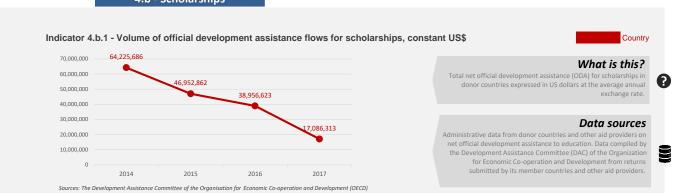
4.6 - Youth and adult literacy and numeracy







4.b - Scholarships



4.c - Qualified teachers

